STERIES

CNC WORKING CENTRE FOR GLASS



LATEST-GENERATION TECHNOLOGY



THE MARKET CALLS FOR

a change in production processes to meet the ever-growing request for personalised products to satisfy customers' specific needs. This is coupled with the need to maintain high quality standards whilst offering product customisation with quick and clearly-defined delivery times.

INTERMAC RESPONDS

with manufacturing technologies that enhance and support technical abilities and knowledge of processes and materials. The **Master Series** is the range of Made in Intermac work centres dedicated to glass machining for the products that are typical of the furniture, automotive, building and domestic appliance sectors. It represent the best solution in terms of performance and productivity, and is suitable for high-speed machining of small and large production batches. The all-new and improved Master range maintains the quality and reliability that has always characterised Intermac technology, making it an industry-leading company and an iconic point of reference in its field.



MASTER SERIES

- UNPRECEDENTED QUALITY AND FINISH.
- FLEXIBILITY AND VERSATILITY IN ALL MACHINING OPERATIONS, GUARANTEEING UNEQUALLED PRODUCTIVITY.
- SUPERB PERFORMANCE EVEN WHEN CARRYING OUT THE MOST COMPLEX MACHINING OPERATIONS.
- HELIX INTEGRATED BORING SYSTEM: EXCLUSIVE INTERMAC TECHNOLOGY.
- REDUCED TOOLING TIMES.
- FUNCTIONAL DESIGN AND ERGONOMIC PROTECTION FOR OPTIMUM VISIBILITY AND MAXIMUM SAFETY DURING MACHINING.
- EXCELLENT PRODUCTION EFFICIENCY THANKS TO THE PERFECT INTEGRATION WITH ROBOTS FOR THE PRODUCTION OF LARGE BATCHES.

UNPRECEDENTED QUALITY AND FINISH

The Master Series is able to perform the most complex and diverse machining operations, ensuring the very finest finish quality on large sheets of structural glass, unique design objects or small glass products for the world of lighting.





Milling.

Peripheral grinding of the cutting edge.



3 AXIS MACHINING GUARANTEES MAXIMUM RELIABILITY AND ACCURACY FOR THE PRODUCTION OF BATHROOM UNIT TOPS, SHOWER ENCLOSURES

AND GLASS FOR DOMESTIC APPLIANCES.

The Master Series is the best solution for overcoming new challenges and boosting competitiveness, enabling companies to excel in high-speed machining of small and large production batches.



High-speed grinding.



Grinding of ultra thin glass.



Boring integrated with the Helix system.




Boring from above.



Surface writing.

MAXIMUM FLEXIBILITY


The addition of the infinite rotary **C Axis** on **3-axis** configurations of the machine enables perfect execution of machining operations, with fluidity and precision.





Caxis.

Cup grinding with aggregate.






Scoring.

Boring from below.

ENDLESS POSSIBILITIES

The solid high-tech 5-axis working head with **INFINITE C axis** and the -90 ° to +90 ° **tilting A** axis enable all machining operations to be completed perfectly, with the renowned quality offered by Intermac work centres.





Cup grinding of shaped float and layered glass,




Shaped bevel.

5-AXIS TECHNOLOGY

High-level technology for the best results with maximum ease of use.

The 5-axis head with endless rotation C axis and tilting A axis (from -90° to +90°) ensures excellent flexibility and pushes the limit for the execution of complex machining operations.



REVOLUTIONARY BORING

Helix is the Diamut tool that, when combined with Intermac software, exceeds all the limits of the traditional boring systems, using one single tool for all the boring, grinding and countersinking operations on glass sheets of up to 19mm.




DEVELOPED, PATENTED QUALITY

Innovation created by a team of Diamut and Intermac experts, Helix System is the perfect blend of hardware and software that emerges in the whole range of Master processing centres.

The new standard for boring operations.

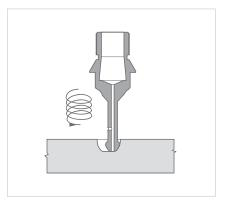
Helix System was born of the desire to develop a revolutionary boring system unlike anything that has been seen on the market to date, capable of drilling holes with integrated upper and lower countersink on glass sheets up to 19mm thick, using a single tool on CNC machines.

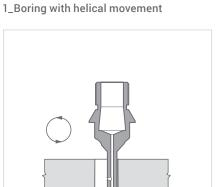
INTEGRATED BORING SYSTEM



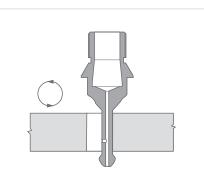


An innovative tool, managed by specific software.

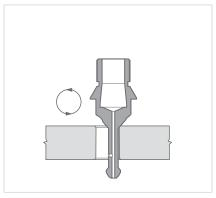




3_Lower countersinking



2_Lateral grinding




4_Upper countersinking



- Maximum finish quality
- Machining tolerances are halved
- Holes with different diameters using just one tool
- Can also be used on laminated glass
 Integrated upper and lower
- countersinking
- Machining operations on any part of the sheet.

SUPERB PERFORMANCE





Maximum acceleration and axle speeds, minimising waiting times and enabling cycle times to be reduced.


The Master range guarantees fantastic performance thanks to the possibility of machining one or two glass sheets at the same time.

MAXIMUM MACHINING RELIABILITY AND PRECISION



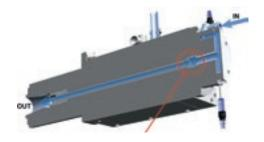


- +60% spindle lifespan and noise reduction thanks to 4 ceramic bearings that offer greater resistance to mechanical stress.
- Greater reliability thanks to the use of stainless steel and the 55mm spindle shaft.



Glycol-based cooling systems with a closed circuit that guarantees constant results over time and resistance to the maximum machining stress levels.

- 1. High-temperature fluid (cooling system with heat exchanger).
- 2. Low-temperature fluid




DPC (patented) - Controlled loss distributor

A patented system that ensures excellent reliability and a long lifespan, thanks to the innovative seal system with no mechanical contact.



 \angle

Spindle absorption is constantly measured by the NC, and the pressure exerted by the tool on the piece is then proportionally adjusted to guarantee the best possible finish quality.






The entire Master range is equipped with an integrated system for the automatic greasing of the movement axes, ensuring constant and precise maintenance every day.

CUSTOMISABLE ACCORDING TO REQUIREMENTS

The machine work table is an extremely rigid structure upon which is placed an aluminium worktable calibrated to grant maximum flatness of the work area, fundamental for first class machining results. The machine is designed to work in twin-station mode too.

The beam is moved by means of twin-motor gantry technology to ensure greater accuracy and a longer lifespan.



The size of the work table is optimised for all production requirements.



 \angle

The height of the work table (730 mm, with optional 525 mm version available) simplifies loading and unloading of panels in line with requirements, to facilitate the handling of large sheets.



Compact width and height for smaller working dimensions.



Master 45.5 processing centres can also be configured in the Plus version for companies that need to machine particularly thick pieces.

WIDE RANGE OF TOOLS READY TO USE ON THE MACHINE

The Master Series offers the option of equipping the machine with a large number of ready-to-use tools for any type of machining operation, with automatic loading via the working unit.



Rear single row magazine.



Rear dual row magazine.



Rotary tool magazine on which the tools can be safely loaded even while the machine is working.



Tool change in 10 secondThe fastest solution in the world of glass, thanks to the 8-position revolver magazine on the head.

THE REAR MAGAZINE GUARANTEES A WIDE SELECTION OF TOOLS AVAILABLE IN THE MACHINE, READY TO CARRY OUT NUMEROUS MACHINING OPERATIONS.

MAXIMUM RESULTS THANKS TO THE ABILITY TO EQUIP THE MACHINE WITH HIGH QUALITY COMPONENTS.





The mechanical pre-setter checks the degree of wear on the diamond tools (with a frequency set by the machine operator) and automatically updates the tool parameters in the machine control system, thereby guaranteeing consistent machining results over time and preventing potential errors.

The dressing devices are positioned near the working area for fast, easy tool dressing operations that guarantee constant top quality and speedy execution. The dressers make the Master fully automatic, even for the longest machining operations, which means that manual operations are also simplified.



Finishing wheel dressing.





Diamond wheel dressing.

Drill dressing

The dressing device is placed near the working area for the immediate dressing of tools, to guarantee the best quality and quickest execution all the time.

REDUCED TOOLING AND SET-UP TIMES



The operator saves 25% of the time traditionally needed for preparing the work table using standard methods, thanks to the cutting-edge laser devices.



The cross-hairs laser guides the operator through the positioning of suction cups and stops, speeding up the preparation of the work surface.




The laser projector is used to made the preparation of the working area quick and easy, reproducing the position of all the suction cups and pieces to be machined on the table and preventing head movements.

The on-board laser device allows the panel to be placed on the work table without having to use mechanical stops, ensuring maximum precision with significant time savings. Particularly useful in the presence of large sheets that are heavy and occupy the entire work table.



Head with 3 axes.




Head with 5 axes.

EASE OF USE

Extremely easy to use, thanks to the ergonomic console and user-friendly operator interface.







Optimum convenience in the operations thanks to a hand-held terminal with:

- Quick, simple positioning of the stops and suction cups thanks to the option of tooling the work table with doors open.
- Simplified tool preparation, thanks to the optimum control of the working head directly on the piece to be machined. No limits between operator and Master
- Machining speed control
- Emergency button always near the operator's hand
- Start buttons for the two machining stations
- Machining pause and restart button.

ICAM: THE MOST SIMPLE ANSWER

WITH OVER 6,500 PACKAGES INSTALLED AND USED BY SATISFIED CUSTOMERS IN 180 COUNTRIES THROUGHOUT THE WORLD, ICAM IS A HIGHLY RELIABLE AND ROBUST SOFTWARE THAT COMBINES TOP PERFORMANCE WITH EXTREMELY EASY USE.

Ease of use

A simple, powerful interface for working quickly and easily.

Time savings

Positioning of stops and suction cups within t he CAD/CAM environment, minimising tooling times even when the project is subject to modifications.

Innovative

A unified interface for the CAD and CAM environments.

Automated

The parametric library and "Indoor" module allow machining operations to be generated quickly and automatically in accordance with the item being created.

Service quality

The expertise of the Service Worldwide network.



DESIGNED TO MEET THE REAL PROGRAMMING NEEDS OF MASTER WORKING CENTRES, WITH THE AIM OF MAKING THE JOB QUICKER AND EASIER. SOLUTIONS BASED ON THE STANDARDS BUT FOCUSED ON THE FUTURE.



PROTECTION AND SAFETY FOR ALL MACHINING OPERATIONS

Intermac has always paid the utmost attention to the health and safety of its customers. The protection of every operator during the use of the machine is of vital importance, preventing any possible distraction or error that could lead to inconvenience or even accidents.



One indispensable condition for obtaining any sort of financing is the respect of the machinery directives and workplace health and safety regulations.

With Master working centres, the operator is protected by:

- Active safety features in the front protection devices and rotation magazine.
- Ergonomic front guards of a suitable height that are also explosion-proof (certified by external bodies with "detonation" tests).
- Side and rear guards made of a metallic material subjected to special anti-corrosion painting cycles.
- Electric and pneumatic systems fully integrated in the machine and protected by closed doors.
- Inaccessibility of moving machine parts.
- A clean working environment (water and machining residues are not dispersed).
- Reduced noise levels, fully complying with the machinery directive.

MASTER SERIES



The Master series is equipped with ergonomic protection devices that enable better visibility of the machining operation during the process.





INTERMAC SERVICE

- Machine and line installation and start-up.
- Training centre for Intermac field technicians and subsidiary/dealer personnel; customer training directly at the customer's site.
- Overhaul, upgrade, repairs and maintenance.
- Remote diagnostics and troubleshooting.
- Software upgrade.

85

Intermac field technicians in Italy and worldwide.

20

Intermac technicians working in Teleservice Centre.

35

certified dealer technicians.

50

training courses in a variety of languages every year.



The Biesse Group promotes, cares and develops direct and constructive relationships with the customers to meet their needs, improve after-sales products and services through two dedicated areas: Intermac Service and Intermac Parts. With its global network and highly specialised team, the company offers on-site and on-line assistance and spare parts for machines and components anywhere in the world, 24/7.

INTERMAC PARTS

- Original Intermac spare parts and spare parts kits customised to suit the machine model.
- Spare part identification support.
- Offices of DHL, UPS and GLS couriers located within the Intermac spare parts warehouse, with multiple daily pick-ups.
- Optimised order dispatch time, thanks to a global distribution network with de-localised, automated warehouses.

95%

of machine downtime orders dispatched within 24 hours.

95%

of orders dispatched on time.

30

spare parts staff in Italy and worldwide.

150

orders processed every day.

INDUSTRY 4.0 READY

Industry 4.0 is the latest industry frontier, based on digital technologies and machines that speak to the companies. The products can be interconnected with the production processes via smart networks.





Intermac's commitment is to transform our customers' factories with real-time technology, ready to guarantee digital manufacturing opportunities, with smart machines and software packages becoming vital tools that facilitate the daily tasks of people all over the world processing glass, stone, metal and more. Our philosophy is a practical one: to supply entrepreneurs with solid data that can help them to lower their costs, optimise their processes and improve their results.

And that means being 4.0 ready.

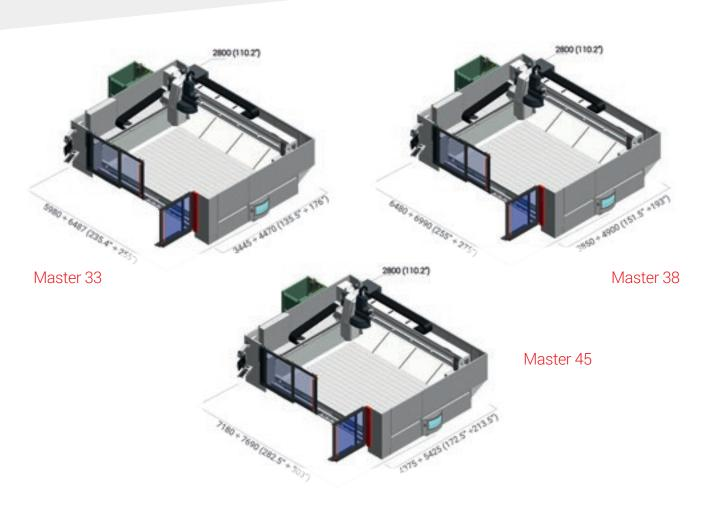
EFFICIENT PRODUCTION, WITH NO LIMITS

Master can be perfectly integrated in a line with robots and loading/unloading systems. It's the ideal solution for those who need automated solutions for producing large batches (the household appliance field and the automotive, electronic and furnishing sectors).



- ▼ The possibility to work with twin stations, with piece loading and unloading while the machine is running.
- Reduced work time for the operator
- Simplification of the work for the operator, who only needs to manage the racks at the start and end of the machining batch.
- Machining operations that require no supervision and have no time limits (24/7)

TECHNICAL SPECIFICATIONS



MASTER - 3 AXIS		Master 33.3	Master 38.3	Master 45.3
Maximum machinable piece size (3-axis grinding with tool of diameter 100mm)	mm	3,300 x 1,600 *	3,800 x 2,000	4,500 x 2,500
Z axis stroke	mm	465	465	465
C axis stroke (optional)		∞	∞	∞
Max axis speed (X, Y, Z)	m/min	60, 70, 18	60, 70, 18	60, 70, 18
Work table height ("high table" version)	mm	730 (525)	730 (525)	730 (525)
Electrospindle power In S1 (S6)	kW	15 (18)	15 (18)	15 (18)
Max electrospindle rotation	rpm	12000	12000	12000
Tool coupling		ISO 40	ISO 40	ISO 40
Tool magazine for	up to	53	61	69
Power required	kW/HP	25 / 34	25 / 34	25/34

 $[\]ensuremath{^{\star}}$ Depending on the configuration of the tool magazine.

MASTER 5 AXIS		Master 33.5	Master 38.5	Master 45.5
Maximum machinable piece size (3-axis grinding with tool of diameter 100mm)	mm	3,300 x 1,550 *	3,800 x 2,000	4,500 x 2,500
Z axis stroke	mm	465	465	465
C axis stroke (optional)		∞	∞	∞
Maximum axis speed (X, Y, Z)	m/min	60, 70, 18	60, 70, 18	60, 70, 18
Work table height ("high table" version)	mm	730 (525)	730 (525)	730 (525)
Electrospindle power In S1 (S6)	kW	15 (18)	15 (18)	15 (18)
Max electrospindle rotation	rpm	12000	12000	12000
Tool coupling		ISO 40	ISO 40	ISO 40
Tool magazine for	up to	53	61	69
Power required	kW/HP	25 / 34	25 / 34	25 / 34

^{*} Depending on the configuration of the tool magazine.

MASTER (5 AXES) PLUS

Master 45.5 Plus

Maximum machinable piece size (3-axis grinding with a tool with a diameter of 100 mm)	mm	4,500 x 2,500
Z axis stroke	mm	650
C axis stroke (optional)		00
Max axis speed (X, Y, Z)	m/min	60, 70, 18
Work table height ("high table" version)	mm	730 (525)
Electrospindle power In S1 (S6)	kW	15 (18)
Max electrospindle rotation	rpm	12000
Tool coupling		ISO 40
Tool magazine for	up to	61
Power required	kW / HP	25/34

^{*} Depending on the configuration of the tool magazine.

The technical specifications and drawings are non-binding. Some photos may show machines equipped with optional features. Biesse Spa reserves the right to carry out modifications without prior notice.

Weighted sound pressure level A (LpA) during machining at the operator's workstation on the vane-pump machine Lpa=79dB(A) Lwa=96dB(A) Weighted sound-pressure level A (LpA) at the operator's workstation and sound power level (LwA) during machining on the cam-pump machine Lwa=83dB(A) Lwa=100dB(A) Measurement uncertainty K dB(A) 4.

The measurement was carried out in compliance with UNI EN 848-3:2007, UNI EN ISO 3746: 2009 (sound power) and UNI EN ISO 11202: 2009 (sound pressure levels at workstation) during panel machining. The noise levels shown are emission levels and do not necessarily correspond to safe operation levels. Despite the fact that there is a relationship between emission and exposure levels, this may not be used in a reliable manner to establish whether further measures need to be taken. The factors determining the exposure level for the workforce include length of exposure, work environment characteristics, other sources of dust and noise, etc. i.e. the number of other adjoining machines and processes. At any rate, the above information will enable the operator to better evaluate dangers and risks.

MADE MITH INTERNAC

GLASS ART AND CUTTING-EDGE TECHNOLOGY

"In Fiam's workshops, we have always tried to respond to designer ideas, even when they were apparently impossible to implement. Designers, like artists, have a creativity that stimulates cutting-edge innovation. So, over time, we have been able to develop new technologies that have allowed us to create unique objects on an industrial scale".

"Everything started with a stool. A glass stool, of course. A photographer friend came to see me in my glass workshop, saw me standing on the stool and took a picture that was published in some newspapers. That's when I thought: why not try to make furniture with this material?


From the first, self-built oven to bend glass sheets through to the first collaborations with artists and designers, it's been an ongoing learning curve.

Along with design innovation, Fiam has always invested in technological innovation too. In this respect, the partnership with Intermac for the development of solutions such as double-edging grinding machines and the Master processing centres range is a strategic

Our company has always worked in

partnership with internationally-renowned Italian and foreign designers. People like Massimo Morozzi, Rodolfo Dordoni, Giorgetto Giugiaro, Enzo Mari, Cini Boeri through to Vico Magistretti, Ron Arad, Makio Hasuike. Not forgetting Philippe Starck, Daniel Libeskind and Massimiliano Fuksas".

Vittorio Livi, founder and sole director Fiam Italia, Italy



IHE GRO

IN

1 industrial group, 4 business sectors and 9 manufacturing sites

HOW

14 mln €/year in R&D and 200 patents filed

WHERE

37 branch offices and 300 agents and select partners

WITH

customers in 120 countries: manufacturers of furniture, design items and door/window frames, producers of elements for the building, nautical and aerospace industries

WE

3800 employees worldwide



BIESSEGROUP

BIESSE

INTERMAC

DIAMUT

MECHATRONICS